

# **Product Overview**





# Acu-Loc<sup>®</sup> Wrist Plating System Trusted Over One Million Times

The Acu-Loc Wrist Plating System is a comprehensive plating system for treating a wide range of fracture patterns. It has a patented screw designed to compress dorsal fragments and innovative instrumentation. These are just a few of the reasons Acu-Loc products are used and trusted by orthopaedic surgeons across the globe.



#### **Acu-Loc Milestones**







## Acumed<sup>®</sup> Acu-Loc<sup>®</sup> 2 Wrist Plating System

A comprehensive system to treat fractures of the distal radius and distal ulna, the Acu-Loc 2 Wrist Plating System offers Standard, Variable-Angle Locking, Fragment-Specific, and Extension Plates to address a variety of fracture patterns. The original Acu-Loc Volar Distal Radius Plate has been a market leader in fracture fixation since 2004. The Acu-Loc 2 Wrist Plating System introduced a patented cannulated compression screw and instruments designed to assist surgeons with plate placement and fracture reduction.



#### Proximal and Standard Volar Distal Radius (VDR) Plates

These plates offer intra-articular or extra-articular fracture management while restoring original geometry with a precontoured plate design.

**2.3 mm Fixed-angle Screws and Pegs** For targeted subchondral bone support, including two dedicated styloid screws

**Fixed-angle Diverging Diaphyseal Screws** Designed to provide pullout resistance

#### **Streamlined Distal Radius Fixation**

3.5 and 2.7 mm screws are available for the shaft. The 2.7 mm screws use the 2.0 mm Quick Release Drill, designed to streamline distal radius fixation

#### **Proximal and Standard Volar** Distal Radius (VDR) Plates

#### **Frag-Loc® Compression Screw**

The two-part, cannulated Frag-Loc Compression Screw is designed to reduce dorsal fragments to the Acu-Loc 2 VDR Plates, Distal Radius Fragment-Specific (DRFS) Plates, Volar Lunate Suture Plate, Acu-Loc VDR Plates, and Acu-Loc EX Plates

Incorporating the Avulsion Hook Plate provides additional buttress to dorsal rim fragments.

#### Variable-Angle Locking Screws

2.3 mm Variable-Angle Locking Screws can be used in the distal styloid hole of the Standard VDR Plates and in all of the distal holes of the Proximal VDR Plates



in distal styloid hole

Proximal VDR Plates

Standard Volar Distal Radius (VDR) Plates



### Modular Extension Plate Attachments

Offer surgeons the option to extend any of the long and wide Volar Distal Radius Proximal Plates up to 176 mm

#### Wrist-spanning Plates

Designed to address complex distal radius fractures, serving as fixators to hold the wrist in distraction and provide ligamentotaxis while the distal radius heals

# Distal Radius Fragment Specific (DRFS) Plates

#### **Radial Styloid Plate**

Two unicortical distal screws diverge to provide subchondral bone support, with one screw targeting the dorsal rim of the sigmoid notch and the other targeting the volar rim



## Volar Lunate Suture Plate

Sutures may be placed through the volar capsule and holes in the plate for fixation of very small bone fragments in the volar ulnar corner of the radius



#### Volar Distal Ulna (VDU) Plates

Designed specifically for periarticular fractures of the distal ulna, the plate features screw positioning and angulation that targets distal fragments of the ulnar head and neck

#### **Dorsal Rim Buttress Plates**

The plate is positioned on the dorsal ulnar side of the radius and extends radially to support dorsal rim comminution and the radial styloid

#### **Dorsal Lunate Plates**

Used for stabilizing fracture patterns that involve the dorsal lunate facet of the distal radius and the sigmoid notch, providing support to the lunate facet


#### **Acu-Loc Dorsal Plates**

Offer a solution to treat distal radius fractures that need to be addressed from the dorsal side

#### Acu-Loc Extra-articular (EX) Plates

2.3 mm locking variable-angle screws may be used in the distal row of the Acu-Loc EX Plates. These screws are provided to aid in the capture of specific fragments or to accommodate variations in patient anatomy





## **Key Instruments**

#### Cannulated Locking Bolt and Targeting Guide

Patented Radiopaque Positioning Posts aid in plate and screw positioning to avoid the joint space

#### **VDR Plate Positioning Handle**

Assists with Acu-Loc 2 VDR plate placement while keeping the surgeon's hands out of the fluoroscopy beam

#### **Kickstand Posts**

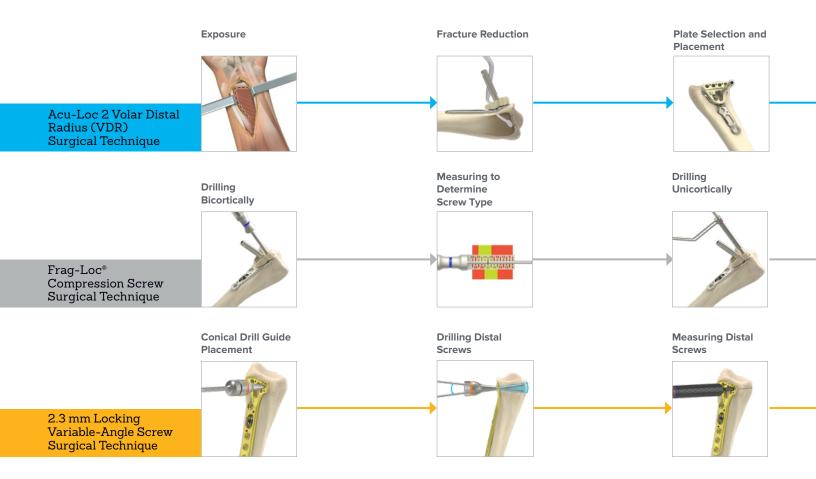
Threaded plate posts are designed to assist with distal radius volar tilt correction by lifting the proximal end of the plate away from the radial shaft to form a stable platform

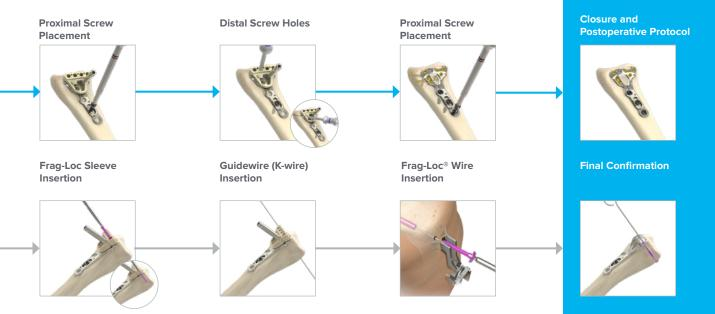


Acu-Loc 2 Volar Plate and Avulsion Hook Plate Lateral view, distal radius fracture with volar ulnar corner fragment Acu-Loc 2 Wrist Plating System Volar AP view, distal radius fracture, Acu-Loc 2 volar plate



Acu-Loc DRFS Plates Dorsal Rim Buttress plate Acu-Loc 2 DRFS Radial Styloid Plate and Dorsal Lunate Plate Distal radius fracture, oblique view





Distal Screw Insertion



Surgical Technique Overview



#### www.acumed.net

Acumed USA Campus 5885 NE Cornelius Pass Road Hillsboro, OR 97124 +1.888.627.9957 OsteoMed USA Campus 3885 Arapaho Road Addison, TX 75001 +1.800.456.7779 Acumed Iberica Campus C. Proción, 1, Edificio Oficor 28023 Madrid, Spain +34.913.51.63.57

**HNW40-09-F** | Effective: 2024/05 | © 2024 Acumed® LLC Patent Nos. 8,425,574 · 8,425,575 · 8,518,090 · 8,523,919 · 8,652,180

These materials contain information about products that may or may not be available in any particular country or may be available under different trademarks in different countries. The products may be approved or cleared by governmental regulatory organizations for sale or use with different indications or restrictions in different countries. Products may not be approved for use in all countries. Nothing contained on these materials should be construed as a promotion or solicitation for any product or for the use of any product in a particular way which is not authorized under the laws and regulations of the country where the reader is located. Specific questions physicians may have about the availability and use of the products described on these materials should be directed to their particular local sales representative. Specific questions patients may have about the use of the products described in these materials or the appropriateness for their own physician.

OsteoMed LLC is a wholly owned subsidiary of Acumed LLC. OsteoMed® is a registered trademark of OsteoMed LLC. Acumed®, Acu-Loc® 2, and Fraq-Loc® are registered trademark of Acumed LLC